HP6KA-L-D16 Series

Axial Leaded – 6kA









Additional Information



Resources





Description

The HP6KA-L-D16 series of high power TVS diode is specially designed for meeting severe surge test environment of both AC and DC line protection applications. It features a very fast response and ultra low clamping characteristics over traditional metal oxide varistor (MOV) solutions. They can be connected in series and / or parallel to create a very high surge current protection solution.

Features

- Very low clamping voltage
- Ultra compact: less than onetenth the size of traditional discrete solutions
- Sharp breakdown voltage
- Low slope resistance
- Bi-directional
- Symmetric in leads width for easier soldering during assembly.
- Halogen-free
- RoHS compliant

- Foldbak technology for superior clamping factor
- ESD protection of data lines in accordance with IEC61000-4-2, 30kV(Air), 30kV (Contact)
- EFT protection of data lines in accordance with IEC61000-4-4
- Glass passivated junction
- Pb-free E4 means 2nd level interconnect is Pb-free and the terminal finish material is Silver

Maximum Ratings and Thermal Characteristics

(T_A=25 °C unless otherwise noted)

| Parameter | Symbol | Value | Unit |
|--------------------------------------|------------------|------------|------------|
| Operating Storage Temperature Range | T _{STG} | -55 to 125 | $^{\circ}$ |
| Operating Junction Temperature Range | TJ | -55 to 150 | $^{\circ}$ |
| Current Rating ¹ | I _{PP} | 6 | kA |

Notes:

1. Rated I_{PP} measured with 8/20µs pulse

Functional Diagram



Electrical Characteristics (T_A=25°C unless otherwise noted)

| Part | Reverse Stand-Off Voltage | | | Breakdown Voltage @I _⊤ C | | Maximum Clamping Voltage@I _{PP} | Current Rating@8/20µs | Reverse Leakage@V _{DC} |
|-----------------|------------------------------|---------------------|-------------------------|--|---------------------|---|--------------------------|------------------------------------|
| Number | V _{AC} (V) | V _{DC} (V) | V _{B Min.} (V) | V _{B Max.} (V) | I _⊤ (mA) | V _c (V) | I _{PP} (A) | I _R (μA) |
| HP6KA-12CL-D16 | 8.5 | 12 | 14.0 | 16.0 | 1 | 28 | 6000 | 5 |
| HP6KA-15CL-D16 | 11 | 15 | 17.0 | 19.0 | 1 | 30 | 6000 | 5 |
| HP6KA-20CL-D16 | 14 | 20 | 22.0 | 24.5 | 1 | 40 | 6000 | 5 |
| HP6KA-25CL-D16 | 17 | 25 | 28.0 | 31.0 | 1 | 50 | 6000 | 5 |
| HP6KA-30CL-D16 | 21 | 30 | 33.0 | 36.5 | 1 | 60 | 6000 | 5 |
| HP6KA-33CL-D16 | 23 | 33 | 35.0 | 39.0 | 1 | 66 | 6000 | 5 |
| HP6KA-38CL-D16 | 27 | 38 | 40.5 | 49.5 | 1 | 69 | 6000 | 5 |
| HP6KA-42CL-D16 | 30 | 42 | 47.0 | 52.0 | 1 | 77 | 6000 | 5 |
| HP6KA-58CL-D16 | 40 | 58 | 64.0 | 72.0 | 1 | 110 | 6000 | 5 |
| HP6KA-66CL-D16 | 45 | 66 | 70.0 | 77.5 | 1 | 125 | 6000 | 5 |
| HP6KA-76CL-D16 | 54 | 76 | 85.0 | 94.0 | 1 | 140 | 6000 | 5 |
| HP6KA-100CL-D16 | 72 | 100 | 110.0 | 121.5 | 1 | 165 | 6000 | 5 |
| HP6KA-133CL-D16 | 100 | 133 | 147.0 | 162.5 | 1 | 220 | 6000 | 5 |

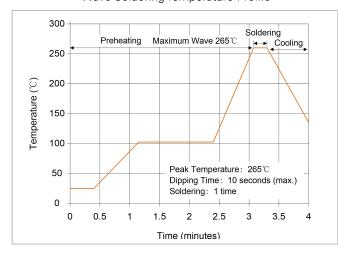
Notes:Using 8/20µs wave shape as defined in IEC61000-4-5.



HP6KA-L-D16 Series Axial Leaded – 6kA

Wave Solder Profile

Figure 1: Wave Soldering Temperature Profile



Flow/Wave Soldering (Solder Dipping)

| Peak Temperature : | 265℃ |
|--------------------|-------------------|
| Dipping Time : | 10 seconds (max.) |
| Soldering : | 1 time |

Ratings and Characteristic Curves (T_A=25°C unless otherwise noted)

Figure 2: Power Derating Curve

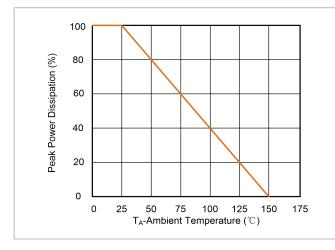
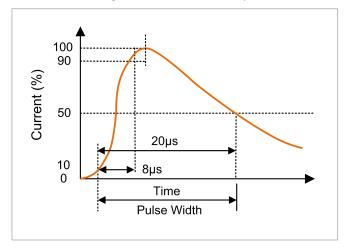


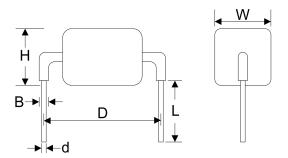
Figure 3: Surge Pulse Waveform (8/20µs)





HP6KA-L-D16 Series Axial Leaded – 6kA



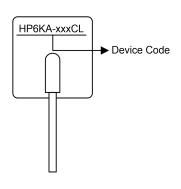


| Symbol | Millimeters | Inches |
|--------|-------------|-------------|
| D | 16.0±1.0 | 0.630±0.039 |
| В | 1.35min | 0.053min |
| Н | 13.0max | 0.512max |
| L | 6.0±1.20 | 0.236±0.047 |
| d | 1.28±0.10 | 0.050±0.004 |
| w | 13.0max | 0.512max |

Part Numbering System

HP6KA - xxx C L - D16 - The distance between two pins is 16mm - Plug-in & Packed - Bi-Directional V_R Voltage - Series

Part Marking System



Packaging

| Part number | Quantity | Packaging Option |
|-----------------|-----------|------------------|
| HP6KA-xxxCL-D16 | 80pcs/Box | Tray Pack |

Disclaimer Notice - Information furnished is believed to be accurate and reliable. However, users should independently evaluate the suitability of and test each product selected for their own applications. Liown products are not designed for, and may not be used in, all applications. Read complete Disclaimer Notice at http://www.liownsemi.com

